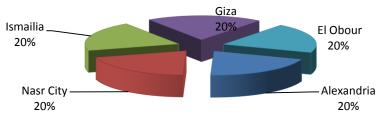
QIZ Company Statistics - 5 Companies Approved in April 21th, 2012

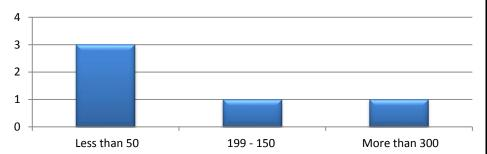
Distribution of listed companies by location

| 210011201101101101 | |
|--------------------|-------|
| Location | Freq. |
| Alexandria | 1 |
| Nasr City | 1 |
| Ismailia | 1 |
| Giza | 1 |
| El Obour | 1 |
| Grand Total | 5 |



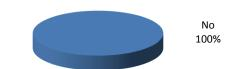
Distribution of listed companies by labor (total no. of workers)

| Worker.Category | Freq. |
|--------------------|-------|
| Less than 50 | 3 |
| 150 - 199 | 1 |
| More than 300 | 1 |
| Grand Total | 5 |



Distribution of listed companies by export situation

| export situation | Freq. |
|------------------|-------|
| No | 5 |
| Grand Total | 5 |

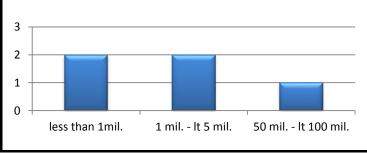


Distribution of listed companies by sector

| Sector1 | Freq. |
|----------------------------|-------|
| Textile & textile articles | 5 |
| Grand Total | 5 |



Distribution of listed companies by capital (EGP)



Distribution of listed companies by investments (EGP)

